

3.0mmx1.0mm RIGHT ANGLE SMD CHIP LED **LAMP**

Part Number: APBA3010YSGC-GX

Yellow

Super Bright Green

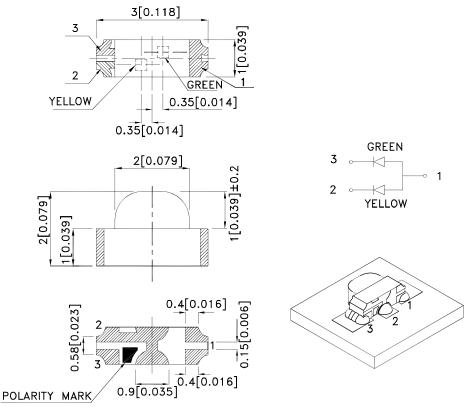
Features

- 3.0mmx1.0mm right angle SMT LED, 2.0mm thickness.
- Low power consumption.
- Wide viewing angle.
- Ideal for backlight and indicator.
- Package: 2000 pcs / reel.
- Moisture sensitivity level : level 3.
- Tinned pads for improved solderability
- RoHS compliant.

Descriptions

- The Yellow source color devices are made with Gallium Arsenide Phosphide on Gallium Phosphide Yellow Light Emitting Diode.
- The Super Bright Green source color devices are made with Gallium Phosphide Green Light Emitting Diode.

Package Dimensions



- 1. All dimensions are in millimeters (inches).
- 2. Tolerance is ±0.15(0.006") unless otherwise noted.
- The specifications, characteristics and technical data described in the datasheet are subject to change without prior notice.
 The device has a single mounting surface. The device must be mounted according to the specifications.

SPEC NO: DSAL3684 **REV NO: V.6B DATE: MAR/16/2015** PAGE: 1 OF 6 APPROVED: WYNEC **CHECKED: Allen Liu** DRAWN: P.Cheng ERP: 1203000865

Selection Guide

| Part No. | Dice | Lens Type | lv (mcd) [2] @ 20mA | | Viewing Angle [1] |
|-----------------|--------------------------|-------------|------------------------|------|----------------------|
| | | | Min. | Тур. | 201/2 |
| APBA3010YSGC-GX | Yellow (GaAsP/GaP) | Water Clear | 5 | 8 | 140° |
| | Super Bright Green (GaP) | Water Clear | 5 | 15 | |

Notes:

- $1. \theta 1/2$ is the angle from optical centerline where the luminous intensity is 1/2 of the optical peak value.
- 2. Luminous intensity/ luminous Flux: +/-15%.
- 3. Luminous intensity value is traceable to the CIE127-2007 compliant national standards.

Electrical / Optical Characteristics at TA=25°C

| Symbol | Parameter | Device | Тур. | Max. | Units | Test Conditions |
|--------|--------------------------|------------------------------|------------|------------|-------|---------------------|
| λpeak | Peak Wavelength | Yellow Super Bright Green | 590 565 | | nm | I==20mA |
| λD [1] | Dominant Wavelength | Yellow Super Bright Green | 588 568 | | nm | I==20mA |
| Δλ1/2 | Spectral Line Half-width | Yellow Super Bright Green | 35 30 | | nm | I==20mA |
| С | Capacitance | Yellow Super Bright Green | 20 15 | | pF | VF=0V;f=1MHz |
| VF [2] | Forward Voltage | Yellow Super Bright Green | 2.1 2.2 | 2.5 2.5 | V | I==20mA |
| lr | Reverse Current | Yellow Super Bright Green | | 10 10 | uA | V _R = 5V |

Notes:

- 1. Wavelength: +/-1nm.
- 2. Forward Voltage: +/-0.1V.
- 3. Wavelength value is traceable to the CIE127-2007 compliant national standards.
- Excess driving current and/or operating temperature higher than recommended conditions may result in severe light degradation or premature failure.

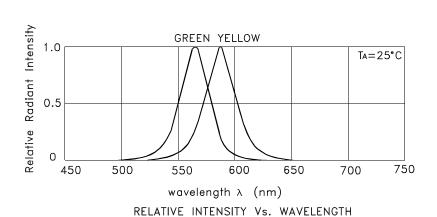
Absolute Maximum Ratings at TA=25°C

| Parameter | Yellow | Super Bright Green | Units | | |
|--------------------------|----------------|--------------------|-------|--|--|
| Power dissipation | 75 | 62.5 | mW | | |
| DC Forward Current | 30 | 25 | mA | | |
| Peak Forward Current [1] | 140 | 140 | mA | | |
| Reverse Voltage | | V | | | |
| Operating Temperature | -40°C To +85°C | | | | |
| Storage Temperature | -40°C To +85°C | | | | |

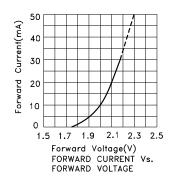
Note

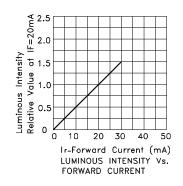
1. 1/10 Duty Cycle, 0.1ms Pulse Width.

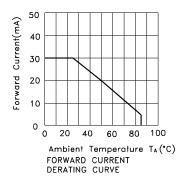
SPEC NO: DSAL3684 REV NO: V.6B DATE: MAR/16/2015 PAGE: 2 OF 6
APPROVED: WYNEC CHECKED: Allen Liu DRAWN: P.Cheng ERP: 1203000865

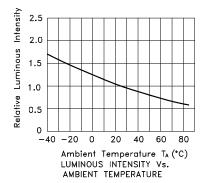


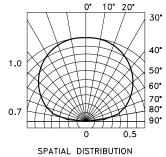
APBA3010YSGC-GX Yellow





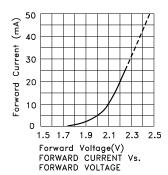


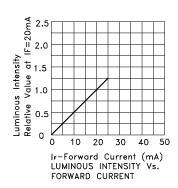


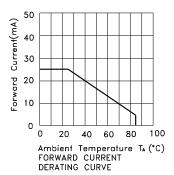


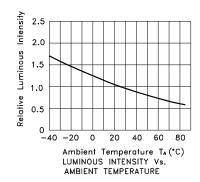
SPEC NO: DSAL3684 REV NO: V.6B DATE: MAR/16/2015 PAGE: 3 OF 6
APPROVED: WYNEC CHECKED: Allen Liu DRAWN: P.Cheng ERP: 1203000865

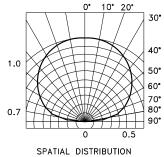
Super Bright Green









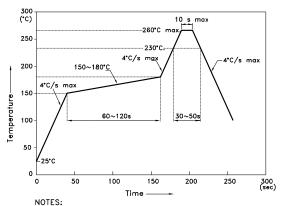


SPEC NO: DSAL3684 APPROVED: WYNEC REV NO: V.6B CHECKED: Allen Liu DATE: MAR/16/2015 DRAWN: P.Cheng PAGE: 4 OF 6 ERP: 1203000865

APBA3010YSGC-GX

Reflow soldering is recommended and the soldering profile is shown below. Other soldering methods are not recommended as they might cause damage to the product.

Reflow Soldering Profile For Lead-free SMT Process.



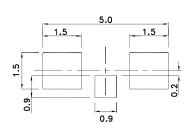
- NOTES:

 1.We recommend the reflow temperature 245°C(+/-5°C). The maximum soldering temperature should be limited to 260°C.

 2.Don't cause stress to the epoxy resin while it is exposed to high temperature.

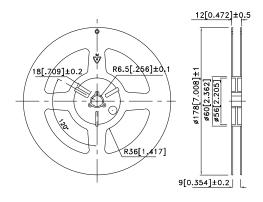
 3.Number of reflow process shall be 2 times or less.

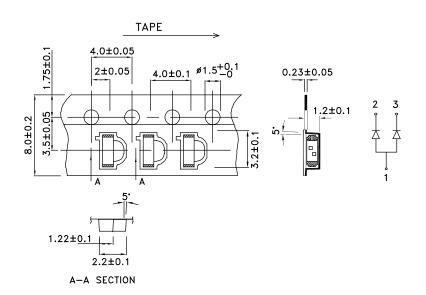
Recommended Soldering Pattern (Units: mm; Tolerance: ± 0.1)



Tape Dimensions (Units: mm)

Reel Dimension





SPEC NO: DSAL3684 **REV NO: V.6B DATE: MAR/16/2015** PAGE: 5 OF 6 **APPROVED: WYNEC CHECKED: Allen Liu** DRAWN: P.Cheng ERP: 1203000865



PACKING & LABEL SPECIFICATIONS APBA3010YSGC-GX USER DIRECTION OF FEED LABEL 2,000pcs / Reel 1 Reel / Bag OUTSIDE LABEL Kingbright 60K / 56# BOX 30K / 55# Box



Terms and conditions for the usage of this document

- 1. The information included in this document reflects representative usage scenarios and is intended for technical reference only.
- 2. The part number, type, and specifications mentioned in this document are subject to future change and improvement without notice. Before production usage customer should refer to the latest datasheet for the updated specifications.
- 3. When using the products referenced in this document, please make sure the product is being operated within the environmental and electrical limits specified in the datasheet. If customer usage exceeds the specified limits, Kingbright will not be responsible for any subsequent issues.
- 4. The information in this document applies to typical usage in consumer electronics applications. If customer's application has special reliability requirements or have life-threatening liabilities, such as automotive or medical usage, please consult with Kingbright representative for further assistance.
- 5. The contents and information of this document may not be reproduced or re-transmitted without permission by Kingbright.
- 6. All design applications should refer to Kingbright application notes available at http://www.KingbrightUSA.com/ApplicationNotes

SPEC NO: DSAL3684 REV NO: V.6B DATE: MAR/16/2015 PAGE: 6 OF 6
APPROVED: WYNEC CHECKED: Allen Liu DRAWN: P.Cheng ERP: 1203000865